

# MYVU ENROLMENT GUIDE

**International Commencing Students** 

Last updated: September 2023

Copyright © 2023. Victoria University, CRICOS No. 00124K (Melbourne), 02475D (Sydney and Brisbane), RTO 3113, TEQSA No. PRV12152, Provider Category: Australian University

# Accessing the platform and getting started

You can use MyVU to enrol online, access your unit content via VU Collaborate and more.

If you need help at any stage during the enrolment process, click the drop down menu in the top right of the screen and select one of our contact options (live chat, phone, in person at <u>VUHQ</u>), or your site administrator.



Welcome Jess,

.

Congratulations, you have been offered a place at Victoria University in:

### **Bachelor of Business (BBNS)**

Home campus	Malaysia
Study mode	Full Time
Offered by	Victoria University Business School
Fee	Commonwealth Supported Place (CSP)

Your Student ID: s1234567

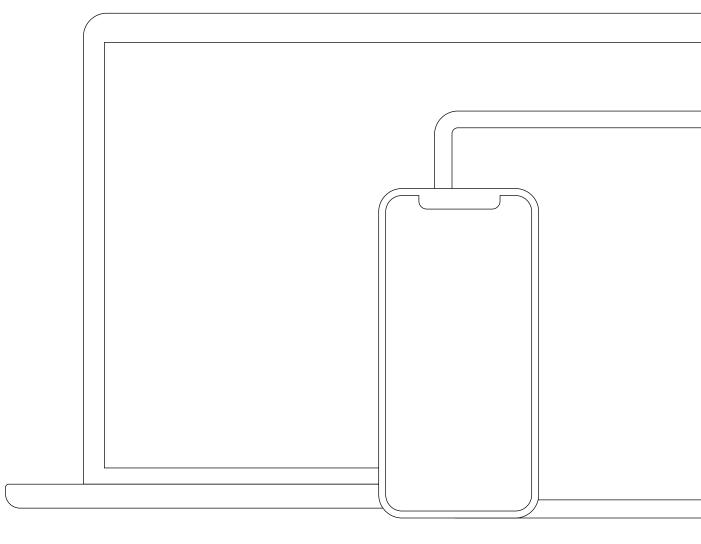
### ENROL NOW STILL DECIDING? EXPLORE VU ENROL LATER? DEFER MY OFFER

1

# Getting set up to enrol

You can enrol online on a desktop, tablet or mobile phone. The recommended browser is Google Chrome. Select enable pop-ups for online enrolment as this will enable any warnings and error messages to be viewed.

More information on enabling pop-ups is available <u>here</u>.

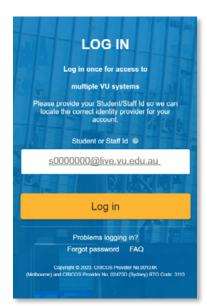


### Logging into MyVU

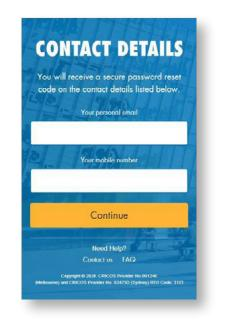
You will need a valid VU account and password to log in to MyVU.

### Multi-factor authentication

All VU student accounts are required to have multi-factor authentication. Multi-factor authentication (MFA) adds an extra layer of security to help protect your information and VU's data. For more information, go to vu.edu.au/mfa

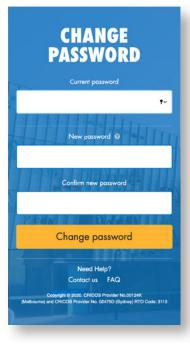


To log in, enter "s" (lowercase) followed by your student ID number@live.vu.edu.au. (e.g. s0000000@live.vu.edu.au). Your default password will be set to "Temp" (uppercase T) followed by your date of birth in the format TempDDMMYYYY.



Type in your personal email address and a mobile number.

Click Continue to go the next page.



Type in current password followed by new password.

Click on Change password to go to MyVU.

# Start your enrolment

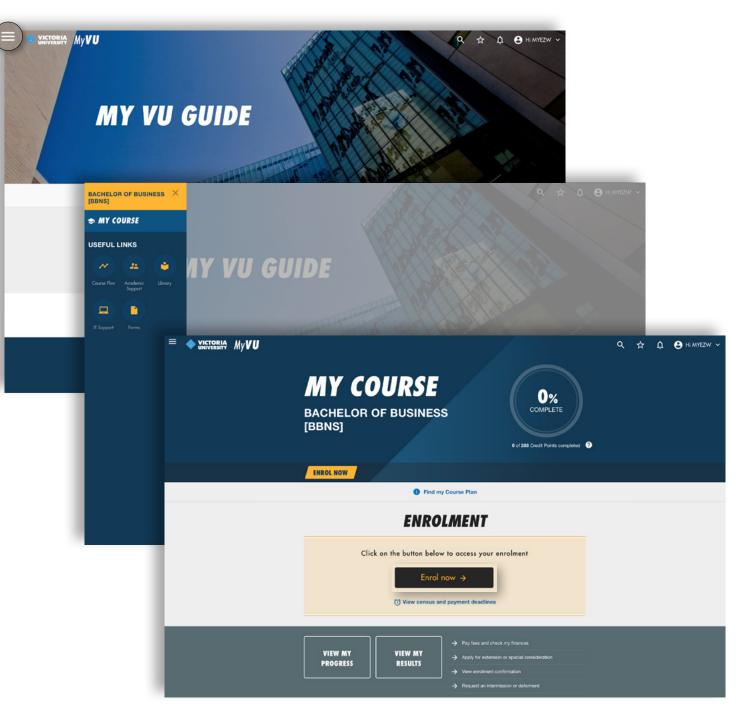
Once you have signed in you will land on your personalised welcome page.

Click the hamburger menu on the top left hand side of your screen and click on MY COURSE.

This will take you through to your enrolment page.

Click on Enrol now.

4



Please read the student declaration notice before you click on I have read... and click on Start.

Please confirm that the details are correct on your personalised page. If this is not you or the details are incorrect, please contact <u>VUHQ</u> by clicking on the question mark ⑦ in the top right corner of the screen.

You will also have a 'home base' campus which is the main campus where you will study.

You can track your enrolment process by looking at the navigation bar to the right of the screen. You can click on this at any time to go back to a previous step.

When you have read and agreed to the student privacy notice and declaration, click the check box in order to commence your enrolment.

Then click the Start button at the bottom of the screen.

# **START YOUR ENROLMENT**

VICTORIA

	Your enrolment
	Start your enrolment
Privacy Notice and Student Declaration	• Confirm your details
Privacy Notice	<ul> <li>Additional details</li> </ul>
PLEASE READ THE FOLLOWING NOTICE BEFORE PROCEEDING	
Victoria University has a <b>Privacy Policy</b> that refers to the collection and handling of personal and health	• Financial support
information by the University in a way that establishes a reasonable balance between an individual's right to control the use of their personal information, with the University's need to ensure that it can collect and use information with confidence in order to perform its functions. A Privacy Collection Statement for use in relation to the collection of information from students is available under Appendix One of the Privacy Policy. The <b>Privacy</b>	<ul> <li>Enrol in your units</li> </ul>
Policy and the Privacy Collection Statement is available at https://www.vu.edu.au/privacy or through ASKVU	
Student Declaration	
<ol> <li>I confirm that I will comply with the standards of behaviour described in the Student Charter Policy and agree to be comply with the University's Regulations, policies and procedures (including the requirement to follow any lawful and reasonable direction of a University staff member). I understand that the Student Charter, Regulations, policies and procedures may be amended from time to time and that I am responsible for regularly reviewing those documents that are applicable to me as a student.</li> </ol>	
I have read the Privacy Notice and agree to the Student Declaration	
Click 'Start' to commence your enrolment	1
Start	

### 

Your enrolment

# **CONFIRM YOUR DETAILS**

# **Confirm your details**

### **Personal details**

Your personal details should be prefilled with information retrieved from your application.

If any of these details are incorrect, please click on the Personal details amendment form and complete the PDF. You can submit the form with supporting documents at VUHQ or via ASKVU.

If there is a name you would prefer to go by, please enter it under What do you prefer to be called? This may be the same or different from your given name.

ersonal details	- Additional details
The information shown in this box is based on details you provided on your initial application.	<ul> <li>Financial support</li> </ul>
If you need to amend any of these details, please fill in the following form:	• Enrol in your units
Title MISS	
Given names JESS	
Surname CITIZEN	
Gender F	
Date of birth 1 Jan 2000	
	- N
do you prefer to be called?	

### Address details

Enter your permanent home address. If your residential and postal addresses are different, untick the box and fill in the required fields.

We also require the details of a person to contact in case of emergency. Provide their contact details in the Emergency Contact field.

Click Submit & continue.

7

Address details				
Permanent home address				
Country				
MAURITIUS				
Address Line 1				
ROYAL ROAD	Address Line 2			
Address Line 3				
Suburb / City / District	State / Region / Province			
TYRACK	RIV-DES-ANGUILLES.		Postcode / ZIP	
Do you know where you will be	living in Australia?			
Yes O Nu				
6 · · · · ·				
Contact address				
Country				
AUSTRALIA				
Address Line 1				
3 Borg PI	Address Line 2			
Suburb	State		Postcode	
COBURC	VIC	-	3058	
Emergency contact				
Contact name				
MILA BARRY				
Contact number	Relation	ship		
0433490101	Sibling			-
Save				

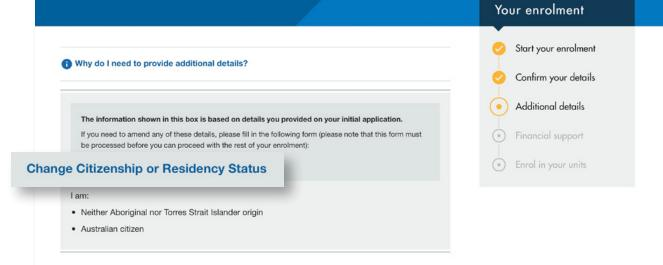
# **Additional details**

The Additional details page is where we collect information that is required by the Australian Government for reporting purposes. Remember, if you don't know what the question means, click on the question mark ⑦ for more information.

The information in the grey box at the top of the page is the information you have provided in your application. If this information is incorrect, please click on the Change of Citizenship or Residency Status Form and complete the PDF.

**VICTORIA** UNIVERSITY

# **ADDITIONAL DETAILS**



Victoria University – MyVU Enrolment Guide (International Commencing Students)

8

(?) ∋

Australia		
ode	Suburb	
9	Please provide your suburb.	
What was the highest level of education	on completed by your Parents/Guardians?	
Male O Female	O Male   Female	
Don't know	<ul> <li>Don't know</li> </ul>	

When answering questions on this page, you may see the lettering come up in red. This means you have entered an incorrect number of digits or letters in the field. Once you have entered a correct set, you will be allowed to continue.

When you are ready, click Submit & continue.

## **USI details**

10

A USI (Unique Student Identification) is your individual education number. You keep this number for life and will use it for all of your higher education or training at any university, TAFE or other nationally registered training organisation in Australia.

You can log in and check or update your details at any time. For more information, view the USI government website.

### VICTORIA

# **USI DETAILS**

#### Unique Student Identifier (USI)

The USI (Unique Student Identifier) is a ten digit identification number that is required for domestic and international students studying a recognised qualification in Australia. The USI must be provided at the time of enrolment as it's a mandatory government requirement.

\* Please ensure you use the same name in which you enrolled at VU. For example, if you enrolled as 'Jane Marie Smith', please make sure to use this same name when you apply for your USI. If you did not use a middle name and enrolled as 'Jane Smith', use that name for your USI.

Alternatively, if your legal name has changed and you are applying for a USI under your new name, ensure that you 🎩 update your personal details at Victoria University using the Personal detail amendment form before you submit the USI. Contact us if you need assistance.

If you do not have a USI please create a new USI (or retrieve your existing USI) using the Australian government's USI portal usi.gov.au

#### Do you have a first name and family name?

#### Yes

First Name **Family Name** First Name Family Name ABIRSM WBLSE JBTJBTB O No, I only have one name Date of Birth

Date of Birth 6 Mar 1990

#### Unique Student Identifier(USI)

Enter your 10 digit Unique Student Identifier (USI)

### Your enrolment Start your enrolment Confirm your details Additional details • USI details

?

€

Victoria University - MyVU Enrolment Guide (International Commencing Students)

# **ENROL IN YOUR UNITS**

#### Your enrolment Start your enrolment Find your Course Delivery Plan Confirm your details Important:As part of your visa requirements, you must complete your course with in the expected course duration as per your Confirmation of Enrolment (COE). To meet this requirement, you are encouraged to Additional details enrol in to full-time study load i.e. 48 Credit Points per semester. If you want to reduce your study load, you must apply for a K Reduced Study Load form. USI details Your enrolment has been pre-filled with prescribed units to ensure you have met all of the Enrol in your units requirements of your course and pattern of study. Amendments to unit offerings can only be made after you have submitted your enrolment. If you have any questions please contact VUHQ As part of your course progression, you are required to select one or more options as set out below: Select Option Selection Required - Year Level 1 Please contact your Course and Unit Advisor (CUA) if you require assistance with your option selection(s). 2023 - Semester 1 H1B1 H1B2 H1B3 H1B4 CITY CAMPUS CITY CAMPUS CITY CAMPUS CITY CAMPUS BSK1000 BEO1001 BM01000 BEO1000 People and Economic Concepts and **Business Data Analytics** My Business Future Organisations Application and Visualisation 12 points 12 points 12 points 12 points IN-PERSON IN-PERSON IN-PERSON

# Enrol in your units

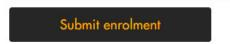
The Enrol in your units page will provide different options depending on the mode of study you are enrolled in.

**Block mode students (Sunway)** – your units may be pre-populated based on your course's requirements and pattern of study for you to review and confirm. When units are pre-populated, you can make amendments to the unit offerings after submitting your enrolment.

If your units are not pre-populated, please consult your <u>course delivery plan</u>.



Once you are happy with your enrolment, click 'Submit enrolment' to lock in your units.



# When teaching period is unavailable

When a teaching period is not yet open for enrolment, it will display as unavailable. You will need to enrol in your remaining units when the next enrolment period opens.

# ENROL IN YOUR UNITS

VICTORIA

Find your name also		Start your enrolment
Find your course plan	$\odot$	Confirm your details
You are currently not enrolled in any units.	•	Additional details
Tou are currently not enrolled in any diffus.	•	USI details
To search and add units to enrol, click the 'Add unit' button. + Add unit	•	Financial support
	()	Enrol in your units

?

Your enrolment

# **SEARCH UNITS**

	1 Not sure what units to choose?		
BEO6600	Unit name	Q	
Availab	le Unit is full GP Prerequisite/corequisite units associated		
CITY FLINDERS			
BEO6600			
BUSINESS ECONOMICS			
12 points			
BUSINESS ECONOMICS			

You can search for, add or remove units from your upcoming study period, including summer and winter school. Block mode students – your units will be pre-populated for you to review and confirm. You will not have the ability to add units.

Each unit tile has the campus location, unit code, unit name, and the number of credit points. Hovering over a tile will bring up options to remove or edit the unit.

S	EARCH UN	ITS
		×
	Add & enrol   BEO6600	
	2020	-
BEO6600 Unit	CITY FLINDERS	т. Q.
	SEM-T3-MEL (45 spots remaining)	-
CITY FLINDERS	Enrol in unit	s associated
BEO6600		
BUSINESS ECONOMICS		



#### 🔴 🔴 🌑 🔍 🔊 🗎 vu.edu.au VU Home Current students Staff Researchers Alumni Library Campuses Contact us 🔒 Logi VICTORIA Study at VU 🗸 Industry ~ About VU ~ Research ~ UNIVERSITY MELBOURNE AUSTRALIA VU Home > Study at VU > Courses > Units >

# INTRODUCTION TO PUBLIC

**HEALTH AND WELLNESS** 

Find on this page Learning Outcomes Assessment

Required reading Where to next?

This unit will assist students to develop skills in describing the origins and concepts of public health and its relationship to contemporary public health initiatives, challenges and practices. Students will gain knowledge on health and its determinants and how these impact on public health interventions. The role of public health at each stage of the disease continuum will be used to introduce definitions and interventions that address identified health priorities.

### CONTACT US

- Visit a student service centre
- 1300 VIC UNI (1300 842 864)

### **View unit details**

To find out more about the unit, click on Unit details. This will take you to the unit description on the website which includes assessment details, learning outcomes and prerequisite requirements.

### Add units (non-block mode students)

Click on Add units, then use the search bar at the top of the page to search by unit code or name. If you do not know the full unit code or name, you can type in a portion of the unit name, which will retrieve all units with the search item in it. The more specific your search terms are, the more refined your selection will be.

To add the unit, hover over the tile, click add and then select the year, campus and study period you would like to complete that unit in. To see more information about the unit, click on Unit details. This will take you to the full unit description on the VU website.

Please note that the system will only allow you to add units that you are eligible for, including any pre-requisites and units outside of your course plan. The units you can choose are defined by the Course Delivery Plan for your particular course. To view this, click on Find your course plan at the top of the Enrol section of your unit page.

Once you have finished adding your units, click the Submit Enrolment button.

#### SEARCH UNITS 1 Not sure what units to choose? Q business Available Unit is full Prerequisite/corequisite units associated INTERNET (AUS. MULTIPLE LOCA ... VU SYDNEY FOOTSCRAY PARK BEO1106 BBB3100 BC01102 BCO2000 INFORMATION SYSTEMS BUSINESS INTEGRATED BUSINESS PROCESS BUSINESS STATISTICS LEARNING FOR BUSINESS MODELLING 12 points 12 points 12 points 12 points CITY FLINDERS MULTIPLE LOCA ... FOOTSCRAY PARK VU SYDNEY BEO6600 BGP7730 BL01105 BM02004 BUSINESS RESEARCH BUSINESS ECONOMICS BUSINESS LAW BUSINESS ETHICS PROJECT 12 points 12 points 12 points 12 points

### Amendments to unit offerings can only be made after you have ted your enrolment. If you have any questions please contact Your enrolment ← BACK Start your enrolment 2020 - Semester Confirm your details Classes are available Additional details Core units Financial support SEM-8W-81 SEM-8W-B2 HNB21 Enrol in your units Unit enrolment guide HNB2105 HNB2106 **RBM2101**

### ENROLMENT GUIDE

Your enrolment has been pre-filled with prescribed units to ensure you have met all of the requirements of your course and pattern of study. Amendments to unit offerings can only be made after you have

### **Unit Enrolment Guide**

If your course's units are offered in block mode, the Unit Enrolment Guide will display their availability in either four-week or eight-week blocks.

If units have been pre-populated based on your course requirements and pattern of study, the Unit Enrolment Guide will ask you to review and confirm these units.

### Important message for International students

As part of your visa requirements, you need to enrol in a full-time load in order to complete your study within the expected course duration. If you need to change your study load, you must apply by completing the <u>Reduced Study Load form</u> and sending it through for approval.

# **Enrolment submitted**

Congratulations, you are now enrolled.

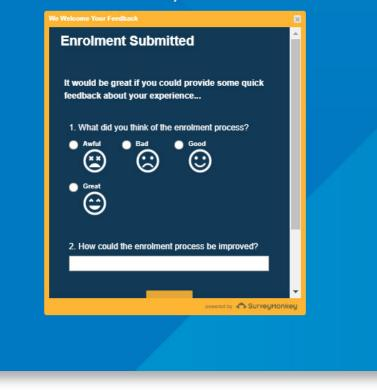
You will now have the opportunity to provide some feedback on the enrolment process to help us keep improving the enrolment platform by completing a survey.

We suggest that you spend some time exploring MyVU for personalised weekly guides to events, resources, important information and handy hints.

If you wish to make amendments to your enrolment, click on Go to MyVU and click on My Course.

## THANKS JESS CITIZEN

Congratulations, you have successfully enrolled!



## THANKS JESS CITIZEN

Congratulations, you have successfully enrolled!

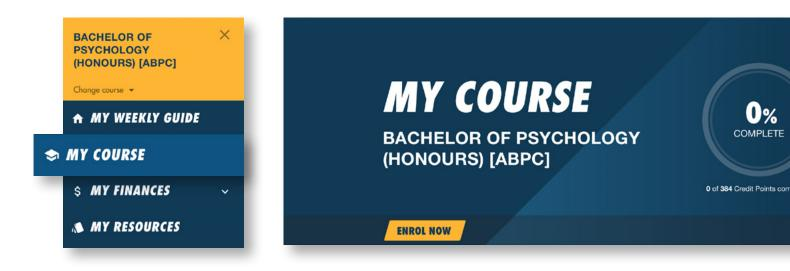
Next steps: Check out MyVU to access your weekly guide, student tools and more!

Go to **MyVU** →



From here you will have the ability to edit your enrolment. However, this may impact your course progression.

If you have any questions, please visit <u>VUHQ</u>, or your site administrator.



# Your next steps checklist

### Add MyVU to your mobile

The MyVU app provides access to your student details including enrolment information, Statement of Account, VU Collaborate, results and examination information. <u>vu.edu.au/course-delivery-plans</u>

### Activate your student email

All students have a VU student email account. You are expected to set up this email and check it regularly for key information and important notices.

Your account will be created 24–48 hours after you have enrolled.

Follow the instructions to activate your student email account.

vu.edu.au/student-email

### • Get advice

Visit Welcome to VU for valuable tips about getting started, including information about enrolment, getting involved and getting help.

vu.edu.au/student-life/welcome-to-vu

### Check your fees

When you enrol in your course, any fees you need to pay will be outlined in your Statement of Account (invoice). You can check your invoice through MyVU.

Ensure you pay your fees before the relevant <u>Census date</u> to avoid any financial penalty. Find out more about your <u>fees</u>.

